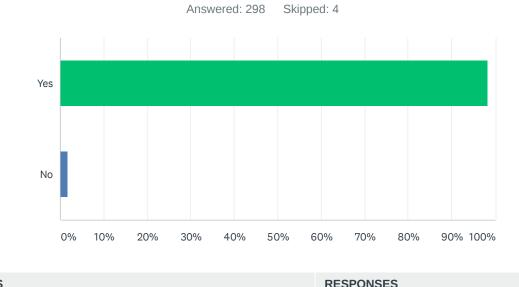
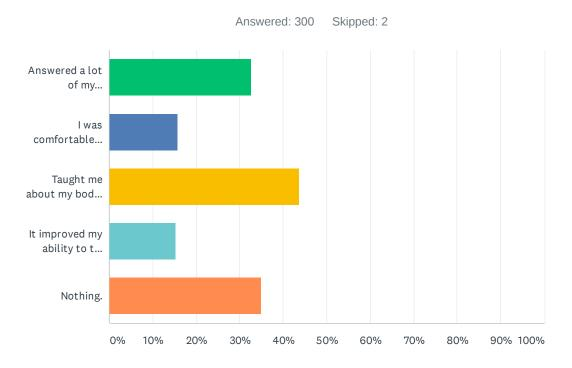
## Q1 Did you participate in the reproductive health classes this year? (If your answer is no, please go directly to question #7)



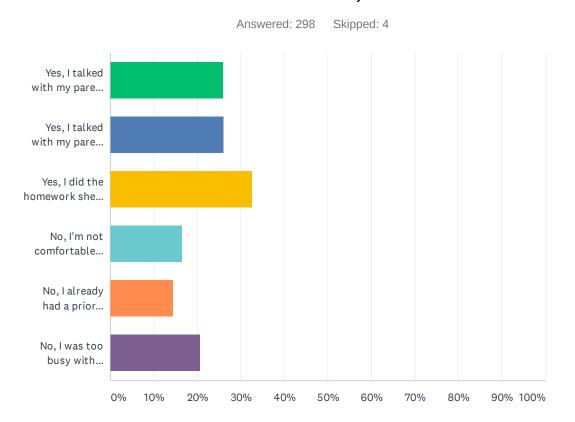
ANSWER CHOICES	RESPONSES	
Yes	98.32% 293	3
No	1.68% 5	5
TOTAL	298	3

### Q2 What did you like about the puberty and sexuality education unit? (You can choose more than one answer).



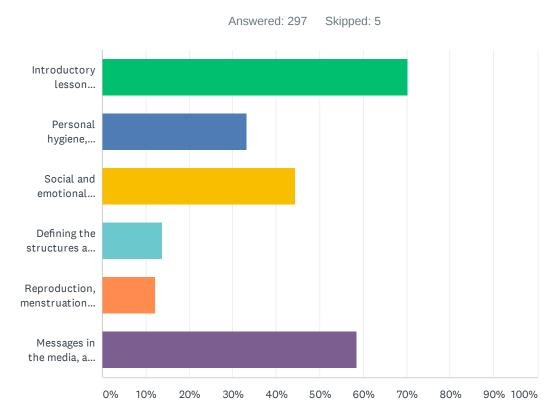
OPS 6th Grade Same Gender Student Survey	SurveyMonkey	
ANSWER CHOICES	RESPONSES	
Answered a lot of my questions.	32.67%	98
I was comfortable talking and could openly ask questions.	15.67%	47
Taught me about my body, reproductive systems and puberty.	43.67%	131
It improved my ability to talk with my parents about difficult topics.	15.33%	46
Nothing.	35.00%	105
Total Respondents: 300		

# Q3 Did you talk to your mom, dad or other trusted adults about questions you had or about what you learned in class? (You can choose more than one answer).



ANSWER CHOICES	RESPONSES	
Yes, I talked with my parents about the reproductive system and puberty in general.	25.84%	77
Yes, I talked with my parents about what I learned in class.	26.17%	78
Yes, I did the homework sheet with my parent or trusted adult.	32.55%	97
No, I'm not comfortable talking to my parents or I did not want to talk with my parents.	16.44%	49
No, I already had a prior conversation with my parents.	14.43%	43
No, I was too busy with school activities.	20.81%	62
Total Respondents: 298		

### Q4 Which of the following lessons do you think boys and girls could learn together in the same classroom?



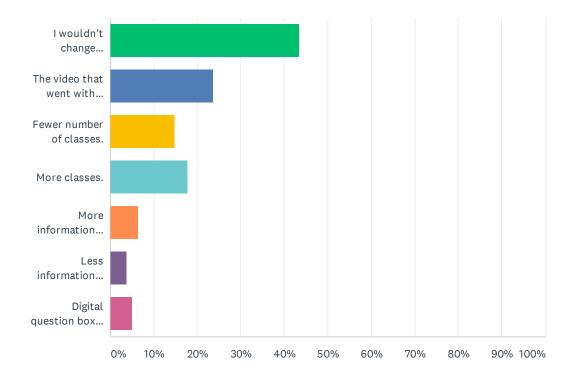
ANSWER CHOICES	RESPON	SES
Introductory lesson discussing classroom rules, and how to talk to parents.	70.37%	209
Personal hygiene, developing a personal puberty plan, and learning about terms that define sexual orientation.	33.33%	99
Social and emotional changes with group work on fictional student biographies.	44.44%	132
Defining the structures and functions of the male and female reproductive systems.	13.80%	41
Reproduction, menstruation, fertilization, and nocturnal emissions.	12.12%	36
Messages in the media, and how to examine them from false messages.	58.59%	174
Total Respondents: 297		

### Q5 What would you change about the reproductive health curriculum?

Answered: 297 Skipped: 5

#### SurveyMonkey

#### OPS 6th Grade Same Gender Student Survey



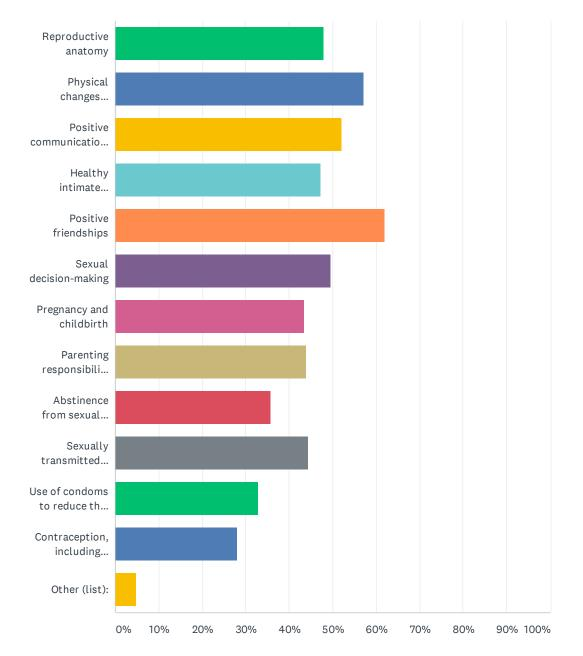
ANSWER CHOICES	RESPONSES	
I wouldn't change anything.	43.43%	129
The video that went with lessons.	23.57%	70
Fewer number of classes.	14.81%	44
More classes.	17.85%	53
More information (list the information you would add in the comment box).	6.40%	19
Less information (list the information you would delete in the comment box).	3.70%	11
Digital question box and exit ticket.	5.05%	15
Total Respondents: 297		

# Q6 Which topics do you believe are important to be included in the reproductive health unit in your grade?

Answered: 296 Skipped: 6

#### OPS 6th Grade Same Gender Student Survey

#### SurveyMonkey



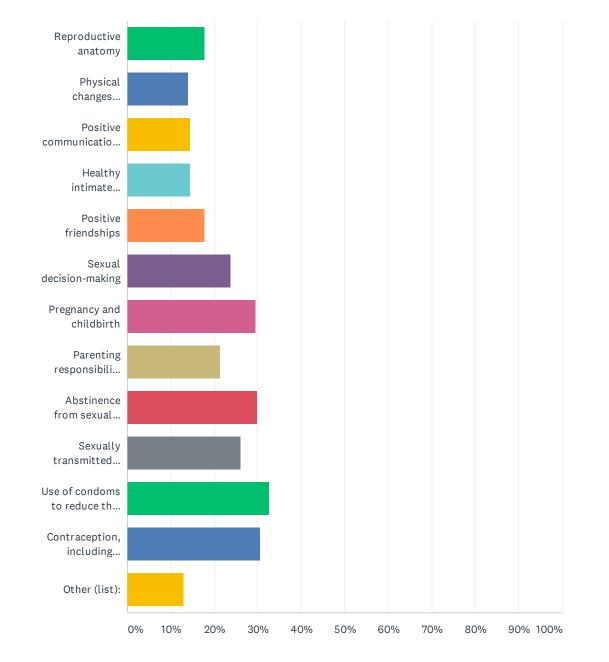
OPS 6th Grade Same Gender Student Survey

SurveyMonkey

ANSWER CHOICES	RESPONSES	;
Reproductive anatomy	47.97%	142
Physical changes associated with growing up	57.09%	169
Positive communication with family	52.03%	154
Healthy intimate relationships	47.30%	140
Positive friendships	61.82%	183
Sexual decision-making	49.66%	147
Pregnancy and childbirth	43.58%	129
Parenting responsibilities	43.92%	130
Abstinence from sexual activity, including oral sex	35.81%	106
Sexually transmitted infections/diseases including HIV/AIDS	44.26%	131
Use of condoms to reduce the rist of transmission of sexual diseases	32.77%	97
Contraception, including abstinence, birth control pills and other methods	28.04%	83
Other (list):	4.73%	14
Total Respondents: 296		

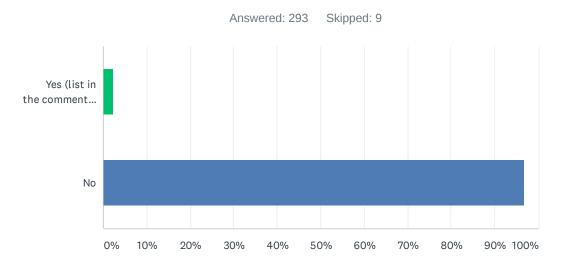
# Q7 Which topics, if any, should not be covered in reproductive health in your grade?

Answered: 248 Skipped: 54



ANSWER CHOICES	RESPONSES
	17.74% 4
Reproductive anatomy	11.1470 4
Physical changes associated with growing up	14.11% 3
Positive communication with family	14.52% 3
Healthy intimate relationships	14.52% 3
Positive friendships	17.74% 4
Sexual decision-making	23.79% 5
Pregnancy and childbirth	29.44% 7
Parenting responsibilities	21.37% 5
Abstinence from sexual activity, including oral sex	29.84% 7
Sexually transmitted infections/diseases including HIV/AIDS	26.21% 6
Use of condoms to reduce the rist of transmission of sexual diseases	32.66% 8
Contraception, including abstinence, birth control pills and other methods	30.65% 7
Other (list):	12.90% 3
Total Respondents: 248	

### Q8 Do you have any suggestions?

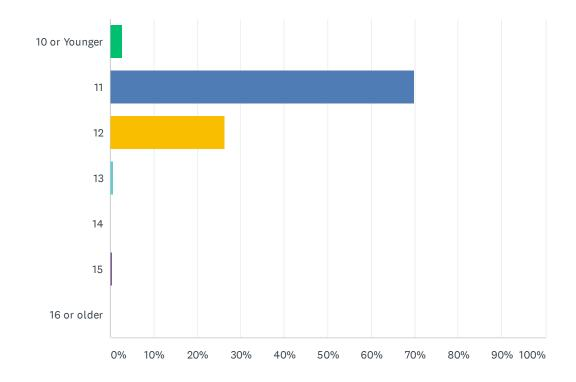


ANSWER CHOICES	RESPONSES
Yes (list in the comment box)	2.39% 7
No	96.93% 284
TOTAL	293

### Q9 How old are you?

Answered: 299 Skipped: 3

#### OPS 6th Grade Same Gender Student Survey



ANSWER CHOICES	RESPONSES
10 or Younger	2.68% 8
11	69.90% 209
12	26.42% 79
13	0.67% 2
14	0.00% 0
15	0.33% 1
16 or older	0.00% 0
TOTAL	299